

TUTORIAL Bead « Amitié » © par PUCA®



Made by Puca




2019 © Puca www.perlepuca.canalblog.com PUCA© All rights reserved

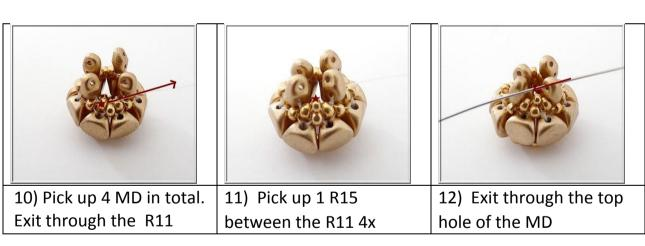


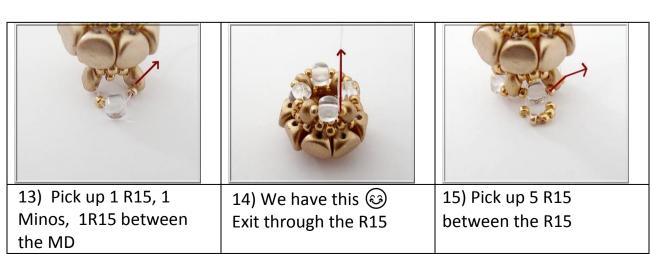
Material: For 1 bead

- 16 llos® par Puca®
- 8 Minos® par Puca®
- 8 Mini duo (MD)
- Sead Bead 15/0 (R15), R11/0 (R11)
- Fireline 0.12











16) Exit through the central R15



17) Pick up 1 llos between the central R15, pass through all the beads 2 times to tighten



18) We have this (3) Exit through R11 from step 8 and go on to finish the bead steps 8 to 17



19) Here is your finished bead ©

Happy beading!
Thank you for respecting my work ©

